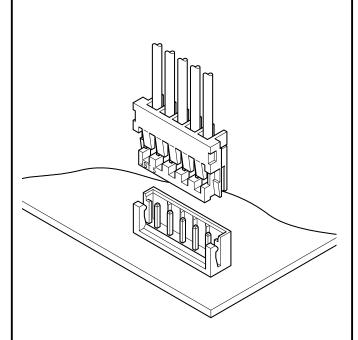


# **HR** CONNECTOR



### 2.5 mm pitch/Disconnectable Crimp style connectors



- Thin design
- High reliability
- Interchangeability of wire side connector with EH connector and HR connector (IDC socket)

### Specifications -

- Current rating: 3 A AC/DC (AWG #22)
- Voltage rating: 250 V AC/DC
- Temperature range: -25°C to +85°C

(including temperature rise in applying

electrical current)

• Contact resistance: Initial value/ 10 m $\Omega$  max.

After environmental tests/ 20 m $\Omega$  max.

- Insulation resistance: 1,000 M $\Omega$  min.
- Withstanding voltage: 1,000 VAC/minute
- Applicable wire: AWG #26 to #22
- Applicable PC board thickness: 0.8 to 1.6 mm
- \* In using the products, refer to "Handling Precautions for Terminals and Connectors" described on our website (Technical documents of Product information page).
- \* RoHS2 compliance
- \* Dimensional unit: mm
- \* Contact JST for details.

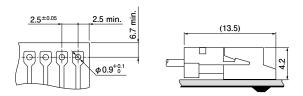
### Standards -

Recognized E60389

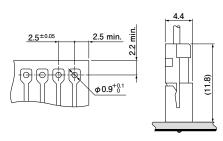
### PC board layout and Assembly layout

## 

### Side entry type



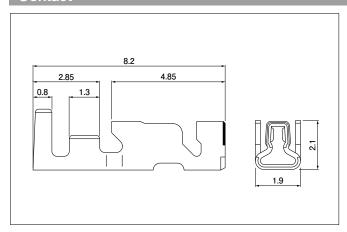
### Top entry type on radial-tape



- Note: 1. The above figure is the figure viewed from the connector soldering side.
  - 2. Tolerances are non-cumulative:  $\pm$  0.05 mm for all centers.
  - 3. Hole dimension differ according to the type of PC board and piercing method. If PC boards made of hard material are used, the hole dimensions should be larger. The dimensions above should serve as a guideline. Contact JST for details.

### **HR CONNECTOR**

### Contact



Model No.	Applicable wire		Insulation O.D. (mm)	Q'tv/
	mm <sup>2</sup>	AWG #	Insulation O.D. (mm)	Q'ty/ reel
SHR-001T-P0.6	0.13~0.33	26~22	1.3~1.7	9,000

### Material and Finish

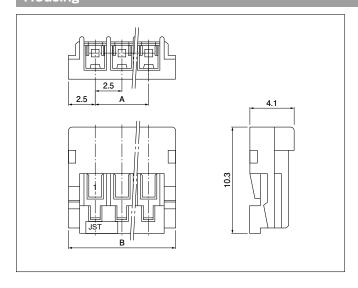
Phosphor bronze, tin-plated (reflow treatment)

### RoHS2 compliance

	Crimping machine	Applicator			
		Crimp applicator	Dies	Crimp applicator with dies	
SHR-001T-P0.6	AP-K2N	MKS-L	MK/SHR/MR-001-06	APLMK SHR/MR001-06	

Note: Contact JST for fully automatic crimping applicator.

### Housing



No. of circuits		Dimensio	Q'ty/	
	Model No.	Α	В	bag
2	HRP-02-S	2.5	7.5	2,000
3	HRP-03-S	5.0	10.0	2,000
4	HRP-04-S	7.5	12.5	1,000
5	HRP-05-S	10.0	15.0	1,000
6	HRP-06-S	12.5	17.5	1,000
7	HRP-07-S	15.0	20.0	500
8	HRP-08-S	17.5	22.5	500
9	HRP-09-S	20.0	25.0	500
10	HRP-10-S	22.5	27.5	500
11	HRP-11-S	25.0	30.0	500
12	HRP-12-S	27.5	32.5	500
13	HRP-13-S	30.0	35.0	250

Material and Finish

PA 66, UL94V-0, natural (white)

### RoHS2 compliance

<For reference> As the color identification,

the following alphabet shall be put in the underlined part.

For availability, delivery and minimum order quantity, contact JST.

### ex. HRP-02-S

S...natural (white)

K...black R...red TR...tomato red E...blue

L...lemon yellow M...green N...brown O...orange P...purple

PK...pink LE...light blue Y...yellow FY...vivid yellow H...gray

### Shrouded header

The shrouded headers are interchangeable with those of the EH crimp style and HR insulation displacement connectors.